

Being Christian in Western Europe

Alan Cooperman

Director of Religion Research

Neha Sahgal

Associate Director

About the Pew Research Center

- Independent, nonprofit "fact tank" that informs the public about the issues, attitudes and trends shaping the world.
- Conducts
 - public opinion polling,
 - demographic research,
 - content analysis,
 - other data-driven social science research.
- Committed to meeting the highest methodological standards and to exploring the newest frontiers of research.
- Generates a foundation of facts that enriches the public dialogue and supports sound decision-making.
- Does not take policy positions.
- Primarily funded by The Pew Charitable Trusts, named after the Pew family.

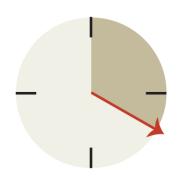
Pew Research Center ******

About the survey


More than 24,000 people age 18 or older interviewed by telephone in 15 countries



Average length of the interview was 20 minutes



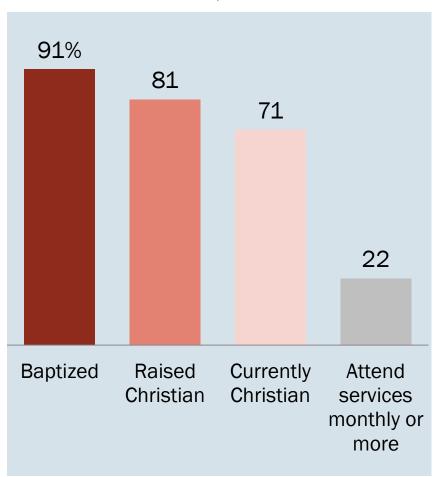
Interviews conducted on mobile and landline telephones from April to August 2017 in 12 languages



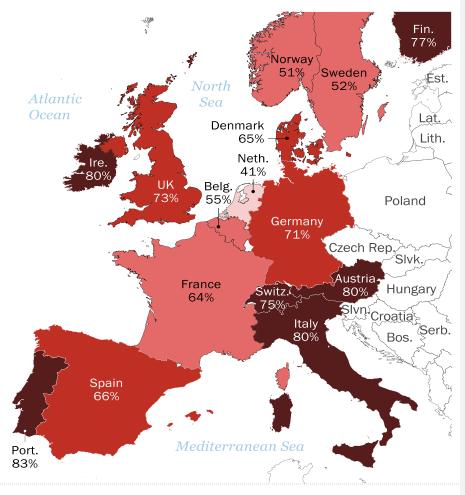


Secularization is evident in Western Europe but most people still identify as Christian

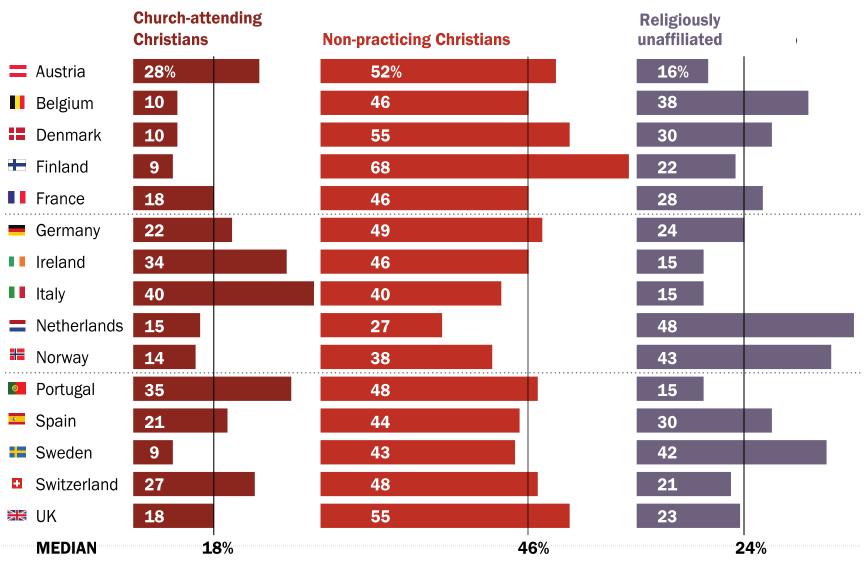
Across 15 countries, median % who



% who say they are Christian



Non-practicing Christians are the largest group in most countries

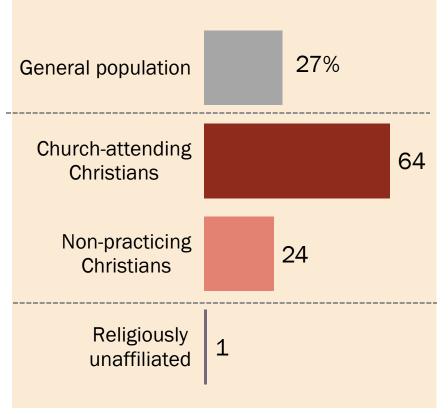


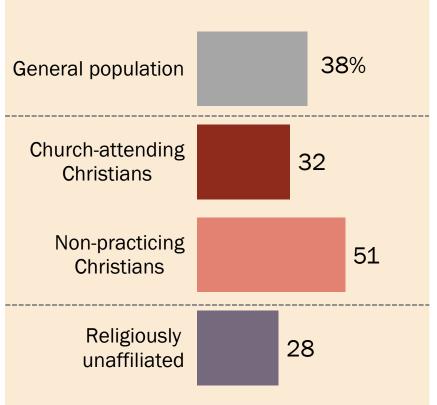
Christian identity in Europe remains a marker of religious beliefs

Across 15 countries surveyed, median % who

Believe in God as described in the Bible

Believe in some other higher power or spiritual force (non-biblical)



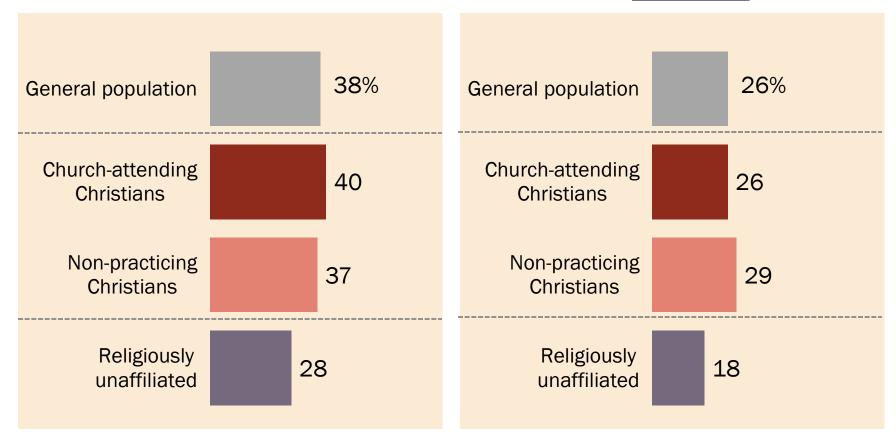


Christians in Europe more likely than religiously unaffiliated to express negative views of immigrants

Across 15 countries surveyed, median % who

Say number of immigrants coming to country should be <u>reduced</u>

Say immigrants from the Middle East are **NOT honest**

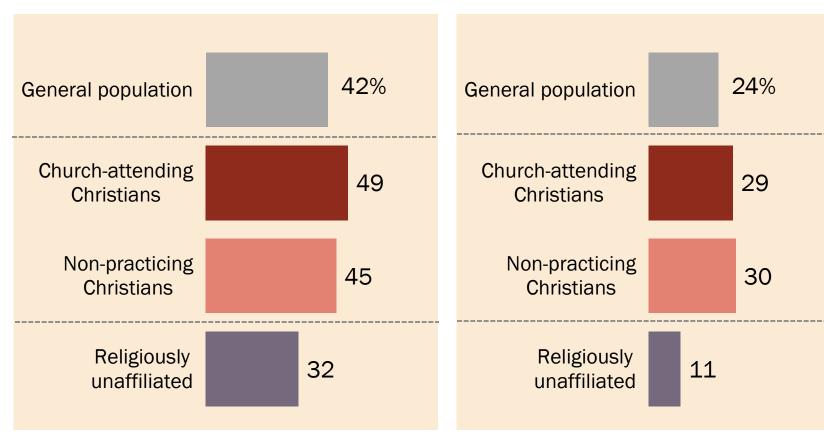


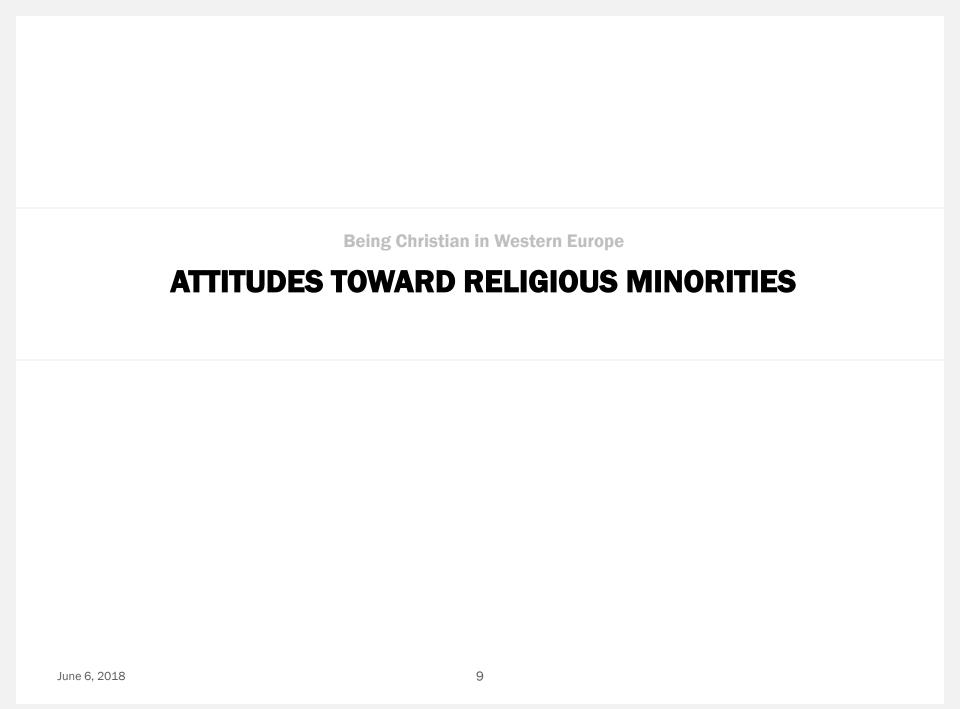
Christians more likely than religiously unaffiliated adults to have negative views of Islam/Muslims

Across 15 countries, median % who

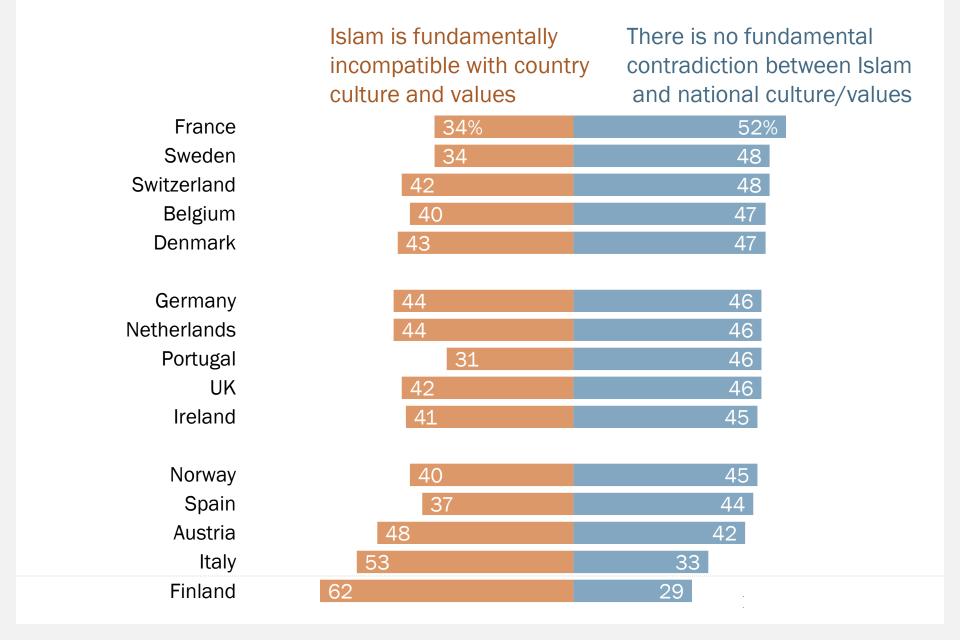
Say Islam is fundamentally incompatible with national culture and values

Are <u>NOT willing</u> to accept Muslims in their family





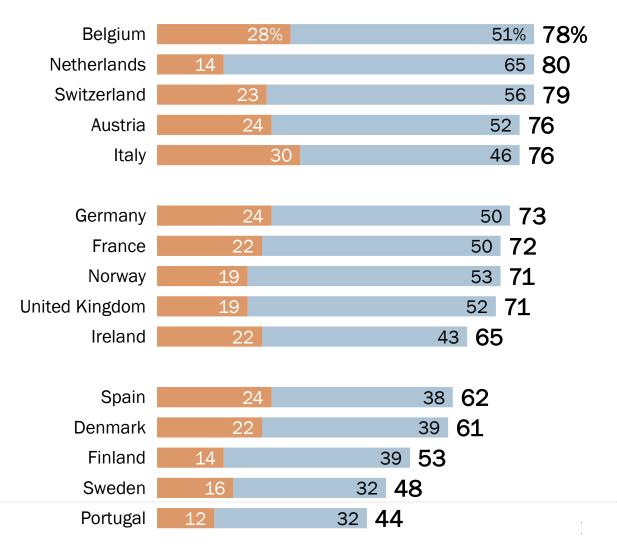
Region divided over whether Islam is compatible with national culture/values



Most people favor at least some restrictions on Muslim women's religious clothing

% who favor

■ No religious clothing ■ Restrictions on clothing that covers the face



Most disagree:

"In their hearts, Muslims want to impose their religious law on everyone else in [COUNTRY]"

	Disa	agree Agree	
Belgium	56%	4	1%
Spain	49		40
Denmark	58	3.	7
Italy	60	35	
Norway	58	35	
Netherlands	62	34	
Finland	61	31	
Austria	66	30	
Germany	70	27	
Ireland	67	27	
Switzerland	73	25	
UK	75	24	
France	73	23	
Portugal	65	23	
Sweden	69	23	

Vast majorities disagree: "Jews always overstate how much they have suffered"

	Disagree	Agree
Italy	55%	36%
Portugal	43	33
Spain	42	30
Belgium	59	28
Austria	73	22
Ireland	67	22
Norway	68	21
Switzerland	75	21
Finland	66	19
Germany	77	18
Denmark	70	17
France	76	17
UK	81	16
Netherlands	77	15
Sweden	75	11

Substantial minorities say they would NOT be willing to accept Muslims in their family

43% Italy **United Kingdom** 36 Austria 34 Germany 33 Switzerland 31 Ireland 30 Finland 28 France Portugal Spain 18 Belgium 16 Denmark 16 Sweden 14 Norway 13

Netherlands 9

Fewer people say they would NOT be willing to accept Jews in their family

Italy 25%

United Kingdom 23

Austria 21

Germany 19

Ireland 18

Portugal 18

Switzerland 17

France 17

Spain 13

Finland 13

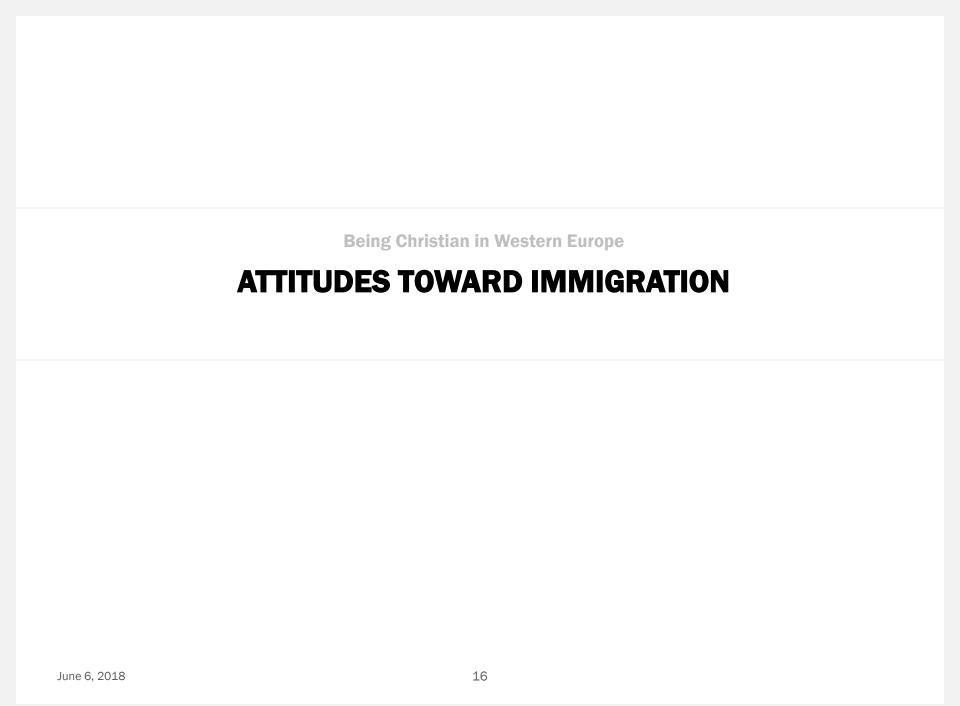
Belgium 8

Denmark 6

Sweden 5

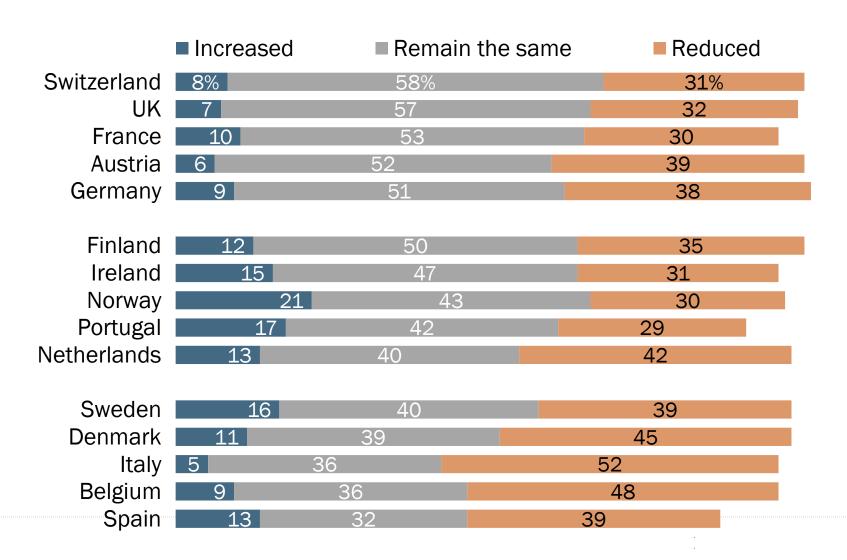
Norway 🔋

Netherlands §



In most countries, public opinion leans toward keeping immigration levels steady

% who say the number of immigrants coming into their country should be ...

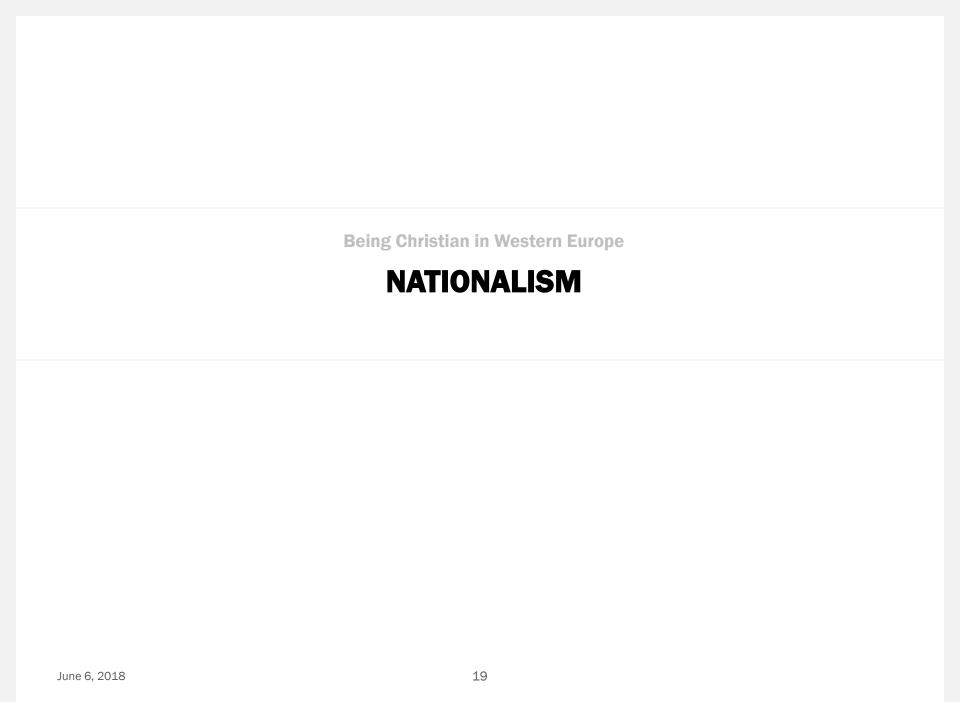


More people see immigrants from Eastern Europe than Middle East as hardworking

% who say immigrants from ____ are hardworking

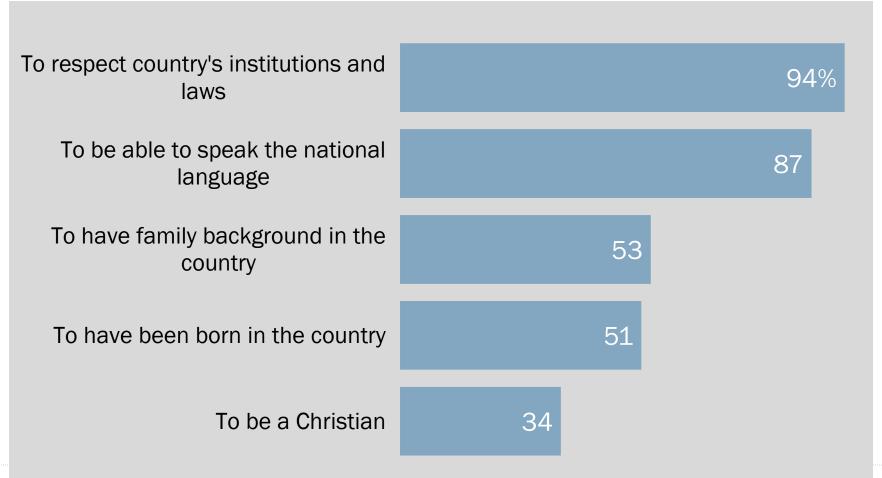
Immigrants from Eastern Europe Immigrants from Middle East 82% Norway 65% Switzerland Netherlands 78 France 61 **United Kingdom** 77 **United Kingdom** 61 Ireland 75 58 Germany





Most people see respecting the country's institutions and laws and speaking national language as important to national identity

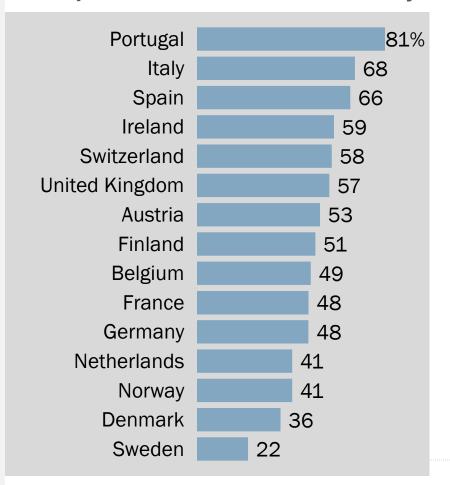
% Across 15 countries, median % who say ____ is important to truly be a national of their country



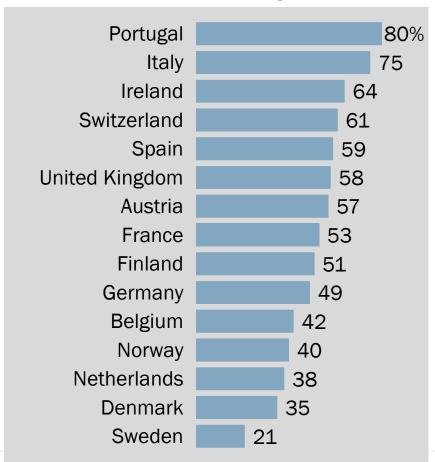
Nativist views of national identity

% who say being born in the country/having ancestry in the country is important to truly be a national of the country

Important to be born in the country

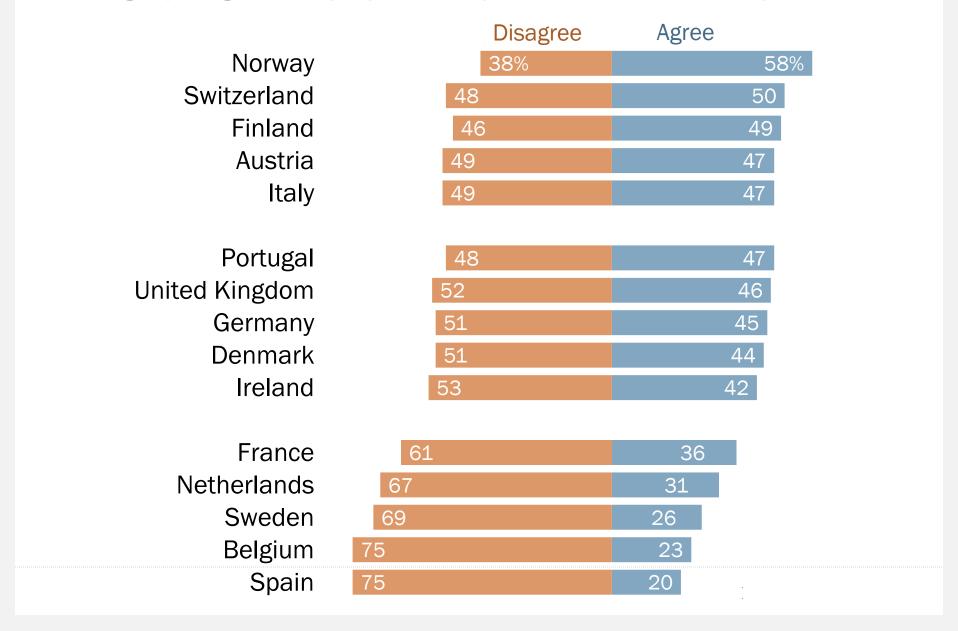


Important to have family background in the country



In many countries, people are split over whether their culture is superior to others

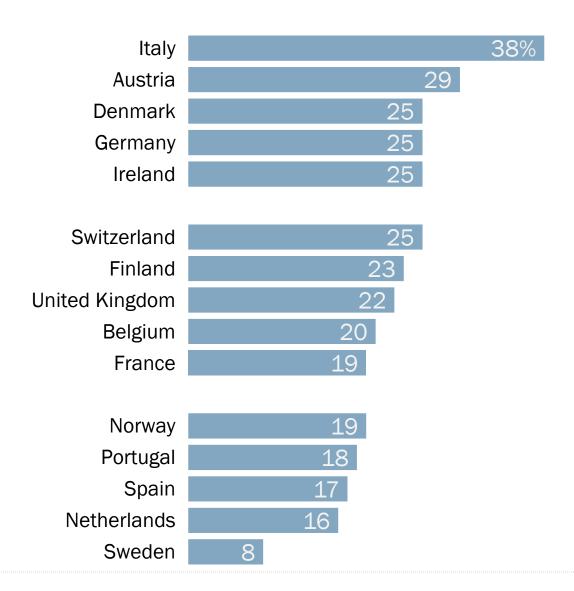
% who agree/disagree, "Our people are not perfect but our culture is superior to others"





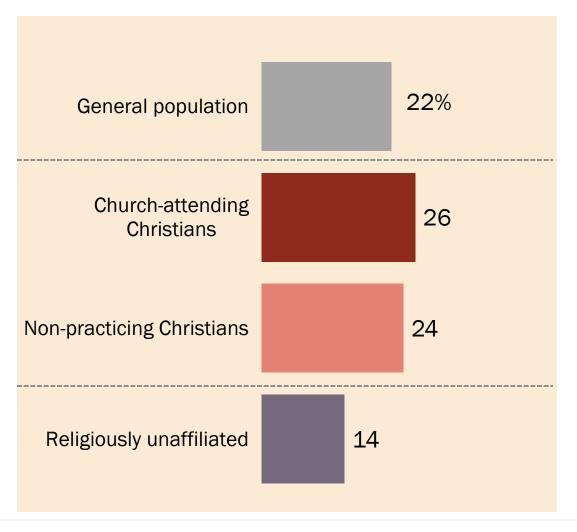
June 6, 2018 23

Share in each country who score higher than 5 on the 10-point index



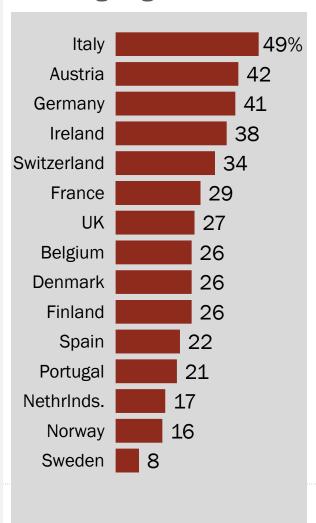
Christians more likely than religiously unaffiliated adults to score above 5

Across 15 countries surveyed, median % who score above 5 on the 10-point NIM

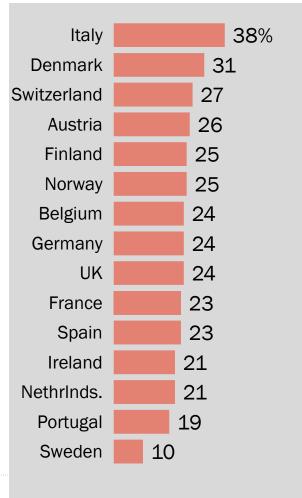


Christians more likely than religiously unaffiliated adults to score above 5 on the 10-point NIM

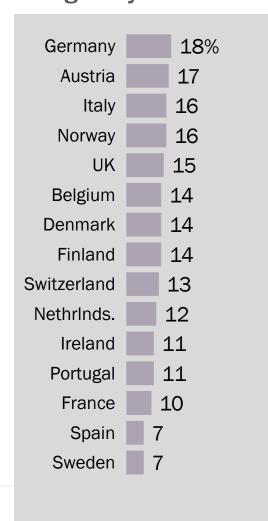




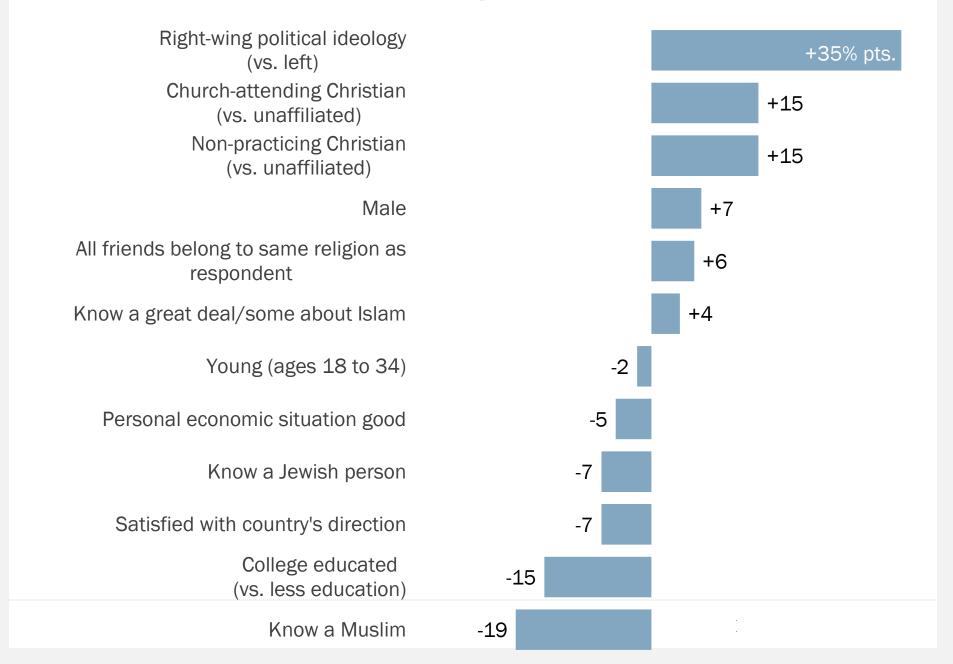
Non-practicing Christians



Religiously unaffiliated



Factors associated with scoring above 5 on the 10-point NIM





www.pewresearch.org

Alan Cooperman

Director of Religion Research

Neha Sahgal

Associate Director

June 6, 2018 28